

## Traffic Favorites

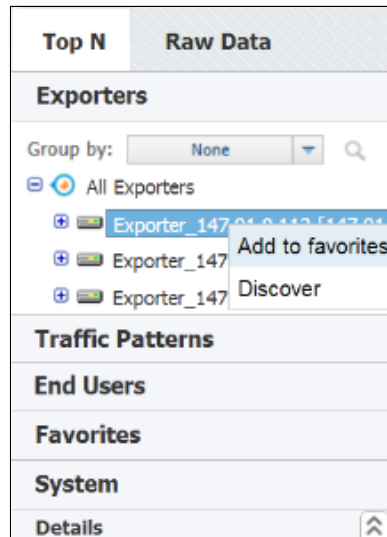
Frequently monitored nodes (Exporter, Traffic Pattern, Subnet, etc.), can be added to Favorites for quick access.

This way there is no need to search and navigate every time in order to view desired traffic.

## Adding a Favorite



To add a favorite:


1. Right click on a desired node from Navigation Tree
2. Select **Add to favorites**



## Viewing a Favorite

Top N	Raw Data
Exporters	
Traffic Patterns	
End Users	
Favorites	


 Favorites

 Exporter\_147.91.0.112 [147.91.0.112]

To view traffic for added favorite, simply:

1. Click on the **Favorites** tab
2. Select desired Favorite node from Navigation Tree

## Removing a Favorite

And, to remove a favorite:

1. Go to **Favorites** tab
2. Right click on a desired favorite
3. Select **Remove from favorites**

On this page:

- Adding a Favorite
- Viewing a Favorite
- Removing a Favorite

Top N	Raw Data
Exporters	
Traffic Patterns	
End Users	
Favorites	
<div><div><div><div><div></div><div></div></div><div><div></div><div></div></div></div><div><div></div><div></div></div><div>Favorites</div></div><div><div><div><div></div><div></div></div><div><div></div><div></div></div></div><div><div></div><div></div></div><div>Export</div></div><div><div>Remove from favorites</div><div>Discover</div></div></div>	